



### **WATERBAY TOWER A PROGRESS REPORT**

# **About the Project:**

Project Developer	Bin Faqeeh Real Estate Investment Company S.P.C.
Title of Project	Waterbay Tower A
Project Reference	BFWBA/09/0101-3101/2020
Design & Supervision	Arab Architects
Consultant	
Interior Design	(West) Roar
Consultant	(West) IXOal
Main Contractor	Al Jameel Construction S.P.C.

# **About Progress Report:**

Title of Document	Progress Report of Waterbay Tower A
Reporting Period	January 1, 2020 to January 31, 2020
Authors & project role	Al Jameel Construction S.P.C.
Date	February 9, 2020





DECCDIDETON	PERCENTAGE	DEMARKS	
DESCRIPTION	(%) OF	REMARKS	
TOWER A (EDONT AND READ ROPT)	COMPLETION		
TOWER A (FRONT AND REAR PORTION SUBSTRUCTURE	100%	Completed	
SUPER STRUCTURE	100%	Completed	
1. Structural 1 <sup>st</sup> and 10 <sup>th</sup> Floors	100%	Completed	
2. Structural Roof Floor		Completed Completed	
3. Block Works	100%	Completed	
2 10 10	100%	Completed	
a. Basement – 1,2 and 3 b. Ground Floor	80%	•	
	95%	In Progress	
		In Progress	
d. 2 <sup>nd</sup> Floor	95%	In Progress	
e. 3 <sup>rd</sup> Floor	95%	In Progress	
f. 4th Floor	95%	In Progress	
g. 5 <sup>th</sup> Floor	95%	In Progress	
h. 6 <sup>th</sup> Floor	90%	In Progress	
i. 7 <sup>th</sup> Floor	90%	In Progress	
j. 8th Floor	90%	In Progress	
k. 9th Floor	90%	In Progress	
a. 10 <sup>th</sup> Floor	90%	In Progress	
b. Roof Floor	95%	In Progress	
4. Plastering Works			
a. Basement – 1, 2 and 3	100%	Completed	
b. Ground Floor	5%	In Progress	
c. 1st Floor	40%	In Progress	
d. 2 <sup>nd</sup> Floor	40%	In Progress	
5. Primer, Putty and 1st Coat Paint (Ceiling)			
a. Basement – 1, 2 and 3	100%	Completed	
b. Ground Floor	10%	In Progress	
6. Primer, Putty and 1st Coat Paint (Wall)			
a. Basement – 1, 2 and 3	60%	In Progress	
b. Ground Floor	10%	In Progress	
7. MEP Services for Walls			
a. Basement – 2 and 3	43%	In Progress	
b. Basement – 1	37%	In Progress	
c. Ground Floor	5%	In Progress	
d. 1st Floor	19%	In Progress	
e. 2 <sup>nd</sup> Floor to 4 <sup>th</sup> Floor	16%	In Progress	
f. 5 <sup>th</sup> Floor to 6 <sup>th</sup> Floor	15%	In Progress	
g. 7 <sup>th</sup> Floor to 8 <sup>th</sup> Floor	11%	In Progress	
h. 9th Floor	10%	In Progress	
i. 10 <sup>th</sup> Floor	12%	In Progress	
j. Roof Floor	2%	In Progress	






8. MEP Services for Ceiling		
a. Basement – 2 and 3	43%	In Progress
b. Basement – 1	37%	In Progress
c. Ground Floor	5%	In Progress
d. 1 <sup>st</sup> Floor	19%	In Progress
e. 2 <sup>nd</sup> Floor	16%	In Progress
f. 3 <sup>rd</sup> Floor	16%	In Progress
g. 4 <sup>th</sup> Floor	16%	In Progress
h. 5 <sup>th</sup> Floor	15%	In Progress
i. 6 <sup>th</sup> Floor to 8 <sup>th</sup> Floor	11%	In Progress
j. 9 <sup>th</sup> Floor	10%	In Progress
k. 10 <sup>th</sup> Floor	12%	In Progress
l. Roof Floor	2%	In Progress

#### On-site photos:





Installation of Aluminum Works (Brakets, Mullion, Rockwool, ACP Cladding and Glass and Application of Bitumen Paint)







#### Zone A and A1





Installation of Aluminum Works (Brakets, Mullion, Rockwool, ACP Cladding and Glass and Application of Bitumen Paint)






Plastering Works at Typical Floors







Installation of Garbage Chute at Typical Floors



Plastering works for staircase at typical floors